

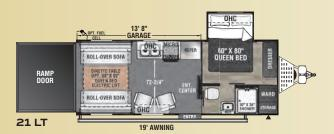


Roll-over sofas stow away. Garage floors have durable easy to clean, coin flooring.





Euro Chairs are available on most floorplans.







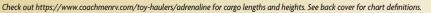
Adrenaline is a versatile Toy Hauler RV that offers it all – a relaxing home base for weekend get aways, or family trips cross country. Anytime you want to pack up for an adventure, Adrenaline is ready with plenty of space for all your gear, quads or side-by-sides. Choose the well-equipped floorplan that fits your active lifestyle.

HIGH PROFILES -91" INTERIOR CEILING HEIGHT

29 SS



ADRENALINE	21 LT	23 LT	27 LT	27 KB	29 SS
Shipping Weight	5,690	5,752	6,730	7,428	8,582
Carrying Capacity	3,985	3,788	3,710	3,512	3,858
UVW	5,750	5,812	6,790	7,488	8,642
GVWR	9,735	9,600	10,500	11,000	12,500
Hitch Weight	935	948	1,072	1,198	1,312
Exterior Height (Includes A/C)	11'-5"	11'-3"	11'-3"	12'	12'-4"
Fresh Water Capacity (Gal.)	98	98	98	98	98
Grey Water Capacity (Gal.)	70	35	35	35	50
Waste Water Capacity (Gal.)	35	35	35	35	35
Awning Length	19'	17'	20'	20'	18'
Wheel Size	15 x 6; 6 – 5.5	15 x 6; 6 – 5.5	15 x 6;6 – 5.5	15 x 6; 6 – 5.5	16 x 6; 6 – 5.5
Exterior Length (Bumper to Hitch)	27'-5"	29'-7"	32'-11"	32'-11"	36'-4"
Interior Height (Coach)	85"	85"	85"	91"	91"





Black out Roller Shades (Standard 27 KB, 29 SS)



Bath Shelf & Hooks



ADRENALINE

Utensil Drawer - Most Models



Seamless Edge Countertops

ADRENALINE STANDARDS

EXTERIOR STANDARDS

- 102" Wide Body Construction
- 5" Crowned Aluminum
- Reinforced Full Walkable Roof
- Alumicage Construction
- Vacuum Bonded Walls w/AZDEL Composite Panels (Interior and Exterior)
- Aluma Grid HD Reinforced Laminated Floor
- Heated and Enclosed Underbelly
- Radius Entrance and Baggage Doors
- Patio Ready Ramp Door w/Cables
- Key Lock Ramp Door Latches
- Power Awning w/LED Light Strip
- Rain Gutters w/Extended Drip Spouts
- Power Tongue Jack
- Dual Battery Rack
- Black Tank Flush
- Exterior Marine Grade Speakers
- 4-Point Manual Stabilizer Jacks
- Rear Cargo Loading LED Light
- Deluxe Entry Door Assist Handle
- Satellite Prep
- Outside Spray Port
- Magnetic Compartment Door Catches
- 30 AMP Service
- Detachable Power Cord
- Rear Camera Prep
- Keyed-Alike
- RVIA

INTERIOR STANDARDS

• HD Rubberized Oil/Gas/Moisture Resistant Flooring in Garage Area

- Shaker Style Cabinets and Doors
- Easy Glide Full Extension Ball Bearing **Drawer Guides**
- Auto-Ignition Furnace w/Wall Mount Thermostat
- Medicine Cabinet w/Shelf
- Shower w/Surround and Glass **Enclosed Doors**
- Hi-Rise Porcelain Foot Flush Toilet
- · Winterize Ready Kit
- Ducted Furnace
- Skylight above Shower (N/A 21 LT)
- Utensil Drawer Most Models
- Dual Basin American Stonecast Sink
- AM/FM/Bluetooth Stereo
- Residential Bed Spread
- Euro Recliners (21 LT, 27 LT, 27 KB, 29 SS)
- 39" LED HD TV
- Rear Detachable Screen
- King Bed 72" x 80" w/Cover (Residential Queen 21 LT)
- Bedroom TV Hookups
- USB Charging Ports Multiple Locations
- 12 Volt Power Vent in bath w/Wall Switch

EXTERIOR VALUE PACKAGE (Required)

- 8" Mega Rail Powder Coated Chassis (10" on 29 SS)
- One Piece Tufflex PVC Roof Membrane
- Fiberglass Front Cap w/Rock Guard
- Heavy Duty Dexter® Axles w/Nev-R-Adjust® Brakes and E-Z Lube®
- Spare Tire



Rear Pull-down Screen (Standard 27 KB, 29 SS)

- 15" Aluminum Wheels w/E-Rated Radial Tires (21 LT, 23 LT, 27 LT, 27 KB)
- 16" Aluminum Wheels w/E-Rated Radial Tires (29 SS)
- 15,000 BTU Ducted A/C
- Tinted Safety Glass Windows
- Nitrogen Filled Tires
- LED Lighting
- 30" Radius Entrance Door
- 2-30 Lb LP Tanks w/Cover
- Power Awning w/LED Light Strip
- Winegard Air 360 and TV Antenna
- Fantastic Fan w/Remote Wall Switch
- Battery Disconnect
- SafeRide RV Roadside Assistance

INTERIOR VALUE PACKAGE (Required)

- LED Lighting
- Steel Secured 2500# Rated D-Rings
- Designer Carefree Flooring in Living Area
- 8 Cu. Ft. Refrigerator



Electric Bed and Lift System Option (Standard 27 KB, 29 SS)

- Microwave
- 3 Burner Cooktop w/Oven
- Sink Covers
- Seamless Edge Countertops
- 6 Gal. Gas/Electric Water Heater
- Glass Door Inserts

HIGH PROFILES

(Standard Features 27 KB, 29 SS)

- Zero Gravity Ramp Door
- Aluminum Solid Step
- 50 AMP Service
- Pull-down Roller Night Shades
- LED Light Strips
- AM/FM/DVD Bluetooth Stereo w/App Control
- Generator Prep
- 30 Gallon Fuel Station
- Rear Pull-down Screen • Electric Stabilizers and
- Power Tongue Jack
- 300W Solar Panel w/MPPT **Control Charger**
- Ramp Door Party Patio Kit Option • Queen Size Electric Bed w/Sofas

Zero Gravity Ramp Door

(Standard 27 KB, 29 SS)



LT OPTIONAL EQUIPMENT

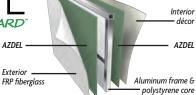
- Electric Queen Bed lift w/Sofas
- 300W Solar Panel w/MPPT Control Charger
- 30 Gallon Fuel Station
- 50 AMP Service w/Second A/C Prep
- Second 15K BTU A/C • Ramp Door Party Patio Kit
- 10 Cu. ft. 10V Refrigerator CSA

HIGH PROFILES OPTIONAL EQUIPMENT

- (27 KB, 29 SS) • 5.5K Onan Generator
- Second 15K BTU A/C
- Ramp Door Party Patio Kit
- 10 Cu. ft. 10V Refrigerator CSA



AZDEL Onboard RV composite panels create a durable, lightweight, water and temperature resistant, odorless and environmentally friendly wall that will increase the life of your RV.





3-Speed Reversible Fantastic Vent w/Wall Remote



Generator Prep (Standard 27 KB, 29 SS)



Heated & Enclosed Underbelly



300W Solar Panel w/MPPT Charger Option (Standard 27 KB. 29 SS)



Interior Speakers



Camera Prep



Medicine Cabinet



30# LP Tanks w/Cover



2500# Rated D-Rings shown w/Ultra-resistant Coin Floor



Battery Disconnect



Fuel Station Option



Spray Port



Ramp Door Light



Stereo with front HDMI & USB Ports



Paddle Light/Vent Switches







Adrenaline / 423 N Main St Middlebury IN 46540 https://www.coachmenrv.com/toy-haulers/adrenaline

YOUR ADRENALINE DEALER



24/7 EMERGENCY **ROADSIDE ASSISTANCE** WITH VEHICLE PURCHASE

TOWING JUMP-STARTS TIRE CHANGES FLUID DELIVERY LOCKOUT SERVICE

WINCH-OUT MOBILE MECHANIC TECHNICAL SUPPORT DEALER LOCATOR SERVICES



VALID FOR 1 YEAR FROM DATE OF PURCHASE



Fighting

GVWR (Gross Vehicle Weight Rating) - is the maximum permissible weight of the unit when fully loaded. It includes all weights, inclusive of all fluids, cargo, optional equipment and accessories. For safety and product performance do NOT exceed the GVWR.

GAWR (Gross Axle Weight Rating) - is the maximum permissible weight, including cargo, fluids, optional equipment and accessories that can be safely supported by a combination of all axles.

UVW (Unloaded Vehicle Weight)* - is the typical weight of the unit as manufactured at the factory. It includes all weight at the unit's axle(s) and tongue or pin and LP Gas. The UVW does not include cargo, fresh potable water, additional optional equipment or dealer installed accessories.

deater installed accessiones.

**Estimated Average based on standard build optional equipment.

CCC (Cargo Carrying Capacity)* - is the amount of weight available for fresh potable water, cargo, additional optional equipment and accessories. CCC is equal to GWWR minus UWW. Available CCC should accommodate fresh potable water (8.3 lbs per gallon). Before filling the fresh water tank, empty the black and grey tanks to provide for more cargo capacity. **Estimated average based on standard build optional equipment.





Each Forest River RV is weighed at the manufacturing facility prior to shipping. A label identifying the unloaded vehicle weight of the actual unit and the cargo carrying capacity is applied to every Forest River RV prior to leaving our facilities. The load capacity of your unit is designated by weight, not by volume, so you cannot necessarily use all available space when is designated by weight, incl by volunies, by Ductainion thecessainly use an analous space with loading your unit. All information contained in this brochure is believed to be accurate at the time of publication. However, during the model year, it may be necessary to make revisions and Forest River, Inc., reserves the right to make all such changes without notice, including prices, colors, materials, equipment and specifications as well as the addition of new models and the discontinuance of models shown in this brochure. Therefore, please consult with your Forest River Gealer and confirm the existence of any materials, design or specifications that are material to your purchase decision. @2021 Adrenaline by Coachmen RV, a Division of Forest River, Inc., a Berkshire Hathaway company. All rights reserved. 12/21

Coachmen Interactive Mobile Manuals

Download your Coachmen mobile app or visit our dynamic online manual to enhance your ownership experience. These interactive options provide incredible ease and insight into use, maintenance and eniovment of vour

Coachmen product. Ranging from "How-To" videos, pictures and illustrations of various components, systems and features to fully searchable content and downloadable PDFs for individual component owner's manuals, answers are always just a click away.



Learn More

Scan this barcode using a QR Reader on your more about Forest River.





Check out https://www.coachmenrv.com/tov-haulers/adrenaline for cargo lengths and heights.